HJBM 40 0,37kW EEC (1420rpm) (268401103)

GENERAL DATA



WALL MOUNTED FAN WITH SQUARE FRAME, VARIABLE PITCH BLADES AND ELECTRONIC MOTOR

MANUFACTURING FEATURES

- Square plate made of galvanized steel sheet.
- Variable pitch angle polyamide impeller reinforced with fibreglass.
- Supplied with motor support and protection guard according to the ROHS 2002/95/EC Directive (Restriction of the Use of Certain Hazardous Substances in Electrical and Electronic Equipments).
- PM brushless motor (permanent magnets), synchronous, electronically commutated, high efficiency and low sound level. Specially designed for fans with electronic operation and control in deported box IP65.

Working range: from 400 to 1200-2000rpm (depending on the models) Motor with IP54 protection and class F insulation. IP 65 drive case

Power: 220V ± 10% single phase Power frequency: 50 / 60Hz

Operating temperature range: -20°C to 50°C Speed control through signal 0-10V or PWM

APPLICATIONS

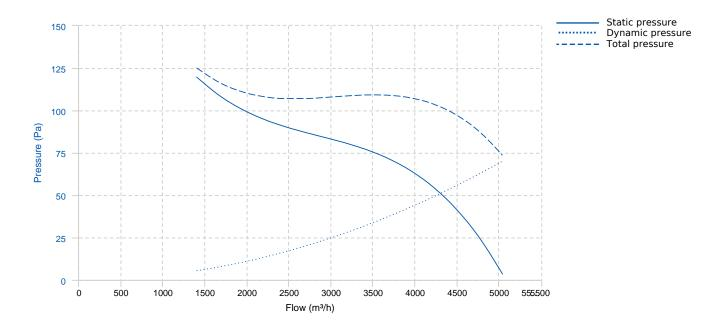
Designed for wall assembly, they are suitable for:

• Air renewal for all kind of buildings and industries.

UNDER REQUEST

- B form impeller (air flow from impeller to motor).
- Aluminium impeller.

PERFORMANCE CURVE



v10.4.0

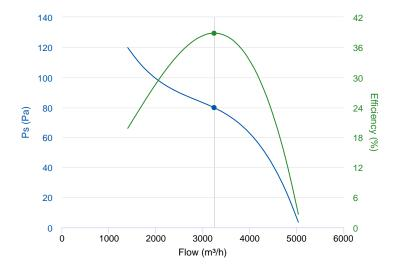


TECHNICAL DATA

Fan									
RPM	1420	Approx. weight	9 kg	Max. Flow	5040 m³/h				
Motor									
Power	0,37 kW	RPM	1420	I max. (230V)	5 A	Approx. weight	0 kg		

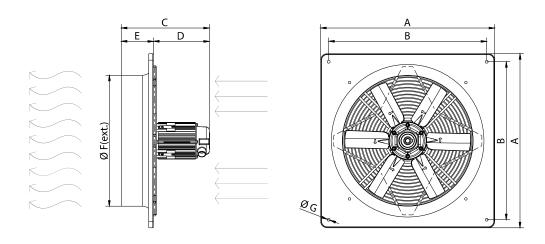
ERP DATA

Fan data sheet					
Fan type	Axial fan				
Installation category	A: Outlet and Inlet free discharge				
Efficiency category	Static				
The fan has to be installed with VF	No				
Motor power (kW)	0.37				
	Fan values	ERP Requirements 2015			
Max. efficiency (%)	38.8	29.22			
Efficiency grade (N)	49.58	40			
Pabs (kW)	0.197				
Flow (m³/h)	3246.54				
Static pressure (Pa)	79.7				
Speed (m/s)	1420				
Specific ratio	1.00				






DIMENSIONS



Dimensions (mm)										
	А	540	В	504	С	313	D	213	Е	100
	F	406	G	9						

WIRING DIAGRAM





v10.4.0



ACCESSORIES



SAFETY SWITCH INT 25 3P A REF: INT253PA



Outlet protection guard for axial fans RPO 40 REF: 980000040



PLASTIC GRAVITY SHUTTER PCP 40 REF: 963230106

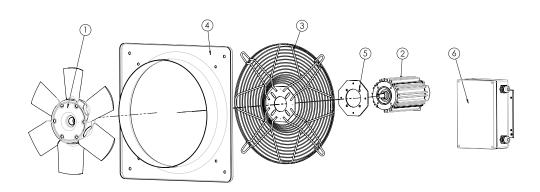


SPEED CONTROLLER FOR EEC MOTOR REGC REF: FX263300



ALUMINIUM GRAVITY SHUTTER PC2 40 REF: PC24040

SPARE PARTS



	Code	Model	Qty
1	R-H40006335PSTD	IMPELLER 400:AP0:6 G35 D19	x1
2	301002000IEC4	MOTOR EEC0,37kW	x1
3	R-268401902	PROTECTION GRID HJBM40	x1
4	R-268401779A001	FRAME HJBM-HJBM EEC40	x1
5	R-268401909	SUPPORT MOTOR DISC HJBM25-30-35-40 T.63	x1
6	301002004R142	ELECTRONICAL DEVICE EEC370 1420rpm	x1