

JFC 355 T2 UN F400 (274350198M003)

GENERAL DATA

CIRCULAR AXIAL JET FAN 400ºC/2h

MANUFACTURING FEATURES:

The JFC F400 models are composed of an axial fan and two silencers.

FAN:

•Axial fan with reinforced tubular casing, made of steel sheet. The connection box is accessible by the side from a removable door.

•Standard asynchronous squirrel-cage motor with IP-55 protection and Class H insulation, CERTIFIED 400 $^{\circ}$ C/2h. Standard voltages 400-460V(Y) 60Hz) for 1 speed motors and 400V(D) 60Hz for 2 speed motors.

SILENCERS:

•Casing in galvanized steel. Inner duct made of perforated galvanized steel sheet.

•The silencers are filled with mineral wool with high acoustic absorption properties, preventing most of the fan noise to be propagated.

•Unidirectional JFC F400 UN is equipped with a protection guard at the inlet side and a deflector at the outlet. The deflector directs the air away from the ceiling and obstacles like beams or ducting, sweeping the whole volume of air to the closest extraction point. •Reversible JFC F400 RE is equipped with a protection guards on both sides.

APPLICATIONS:

•Conceived for car parkings and large spaces where polluted air, or smoke from an accidental fire, needs to be removed effectively.

•An optimized design minimizes the height needed for their installation and assures a silent operation.

•Maximum working temperature: 60ºC.

UNDER REQUEST

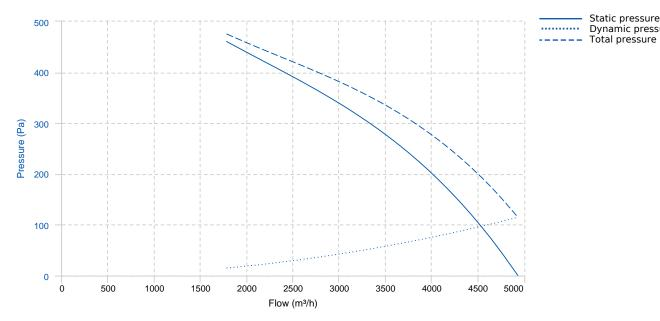
Special voltages

Official homologation by the European laboratory APPLUS according to EN 12101-3:2015 Certification Nr: 0370-CPD-1325





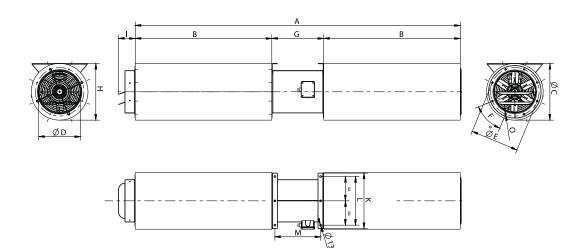
PERFORMANCE CURVE



TECHNICAL DATA

Fan	_						
RPM	3336	Approx. weight	99 kg	Max. Flow	4940 m³/h		
Motor							
Power	0,55 kW	RPM	3336	l max. (400V)	1,36 A	Approx. weight	12 kg

DIMENSIONS



Dimensions (mm)									
А	1833,5	В	720	F	8x45⁰	G	393,5	Н	455
l I	122	K	461	L	411	М	345,5	0	M8
Thrust (N)	23	ØC	455	ØD	361	ØE	395		

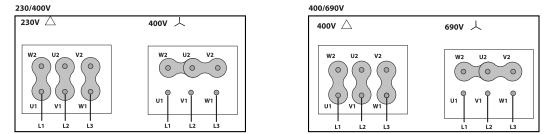
This report data could change without any previous advise

Static pressure

Dynamic pressure



WIRING DIAGRAM



ACCESSORIES



SAFETY SWITCH INT 25 3P A REF: INT253PA



FREQUENCY SPEED CONTROLLER SFC 230 I 2,5A * REF: SFC230I003

ſ		1
I		
l		l
l	3	l
l		I
b		đ

CEILING ANTI-VIBRATION SPRING BLOCK AVT (GENERIC)



SAFETY SWITCH FOR 400°C/2h INT 400 25A 3P REF: 508902501



FREQUENCY SPEED CONTROLLER SFC 400 III 2,2A * REF: SFC400III2

