

MB 12/5 M4 0,08kW (253080103)

GENERAL DATA



MEDIUM PRESSURE CENTRIFUGAL FAN WITH FORWARD IMPELLER

MANUFACTURING FEATURES:

- Rolling steel sheet housing.
- · Completely joined or welded housing.
- Galvanised steel sheet simple inlet forward curved impeller.
- Polyester powder finishing coat.
- Standard asynchronous squirrel-cage motor with IP-55 protection and Class F insulation. Manufactured with standard voltages: 230V 50Hz in single phase motors and 230/400V 50Hz in three phase motors.
- Available positions (to be indicated in case of order): LG270, LG0, LG45, LG90, LG135, LG180, LG225, LG315, RD0, RD45, RD90, RD135, RD180, RD225, RD270, RD315.
- The indicated codes correspond to the model in position LG270

APPLICATIONS:

Designed for inline installation, they are suitable for:

- Industrial applications, extraction or injection of air.
- Cooling of machines and parts.
- Suitable for transporting totally clean air without dust.
- Maximum working temperature: carried air: 130° C, environment single phase 50° C, three phase 60° C.

UNDER REQUEST:

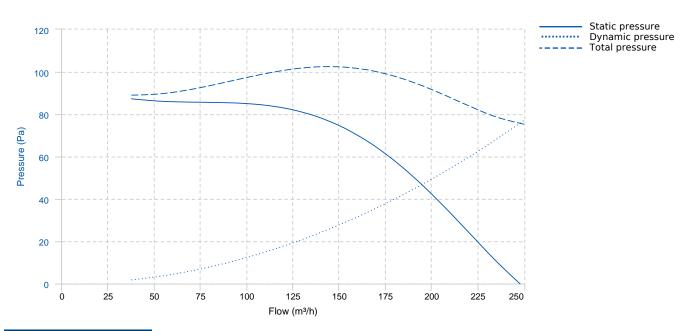
- · Special voltages.
- 2 speed motors (three phase motors).
- •Fan for air working temperatures up to 250°C.
- Fans provided with cooling disk for high temperature.
- Option with support for models where it is not included, and without support for models where it is included.



v10.17.2



PERFORMANCE CURVE



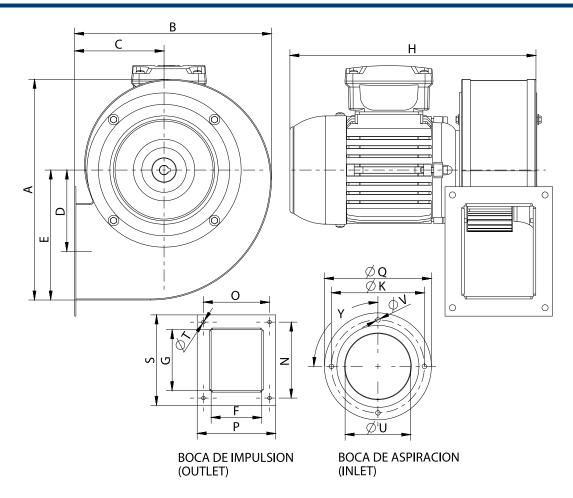
TECHNICAL DATA

Fan							
RPM	1370	Approx. weight	5 kg	Max. Flow	250 m³/h		
Motor							
Power	0,08 kW	RPM	1370	I max. (230V)	0,9 A		

DIMENSIONS

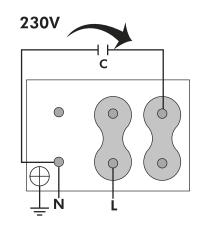


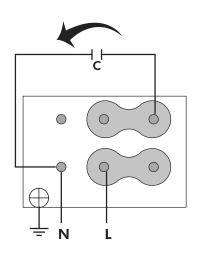




Dimensions (mm)									
А	205,5	В	187	С	87	D	71,5	Е	117
F	72	G	81,7	Н	251	K	135	N	105
0	93	Р	106	Q	150	S	118	ТØ	7
UØ	92,5	VØ	7	Y	4x90º				

WIRING DIAGRAM









ACCESSORIES



SAFETY SWITCH INT 25 3P A REF: INT253PA



INLET PROTECTION GUARD FOR CENTRIFUGAL **FANS RA 12/5**

REF: A-253061901



CIRCULAR OUTLET CONNECTION FLANGE EI 12/5

REF: 962120111



ANTI-VIBRATING FLANGE 400º/2H

BA-400 10/12 REF: 960002068



ANTI-VIBRATION JOINT

JE 45

REF: 300719201



CONECTION FLANGE

AC 100

REF: 960003202



OUTLET PROTECTION GUARD

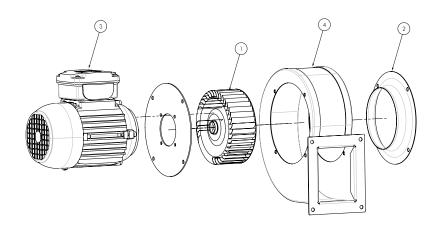
RBS 12/5

REF: A-960000352



ACOUSTIC CABINS FOR CENTRIFUGAL FANS AB (GENERIC)

SPARE PARTS



	Code	Model	Qty
1	R-253069382	TURBINE GALV.120X52X9 LG	x1
2	R-253061681	INLET CONE MB12/5	x1
3	720301100	MOTOR 0,04kW M4 B14 230V	x1
4	R-253069421	CASING MB 12/5	x1

v10.17.2